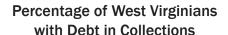
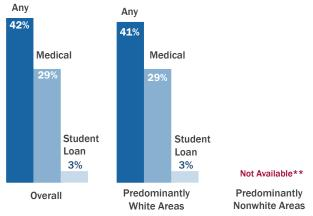


West Virginia DEBT COLLECTION FACT SHEET







*Data not available because no regions within the state are predominantly nonwhite.

Median Amount of Debt in Collections in West Virginia



Any Debt \$1,443

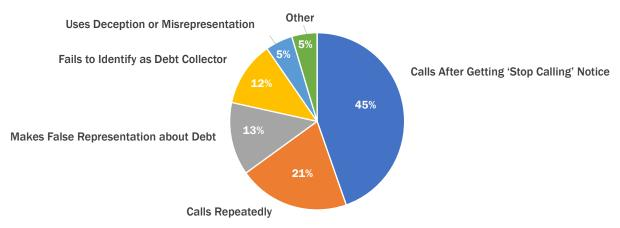




Debt Collection Complaints by West Virginians

457

Debt Collection Law Violations Reported by West Virginians



Top Companies Reported by West Virginians as Compiled by the Federal Trade Commission

- 1. Portfolio Recovery Associates 2. Trans World Systems
 - Id Systems 3. De
- 3. Debt Collections Partners
- 3. Jefferson Capital Systems

7

6

5

5

General Regional Garnishment Rate in the South*

2.6%

*State specific data is unavailable

Sources: Percentage with debt in collections and median amounts are 2016 figures from Caroline Ratcliffe et al., Debt in America: An Interactive Map, Urban Institute (May 16, 2018), available at http://apps.urban.org/features/debt-interactive-map/. Data about debt collection complaint totals, law violations breakdown, and companies reported are 2017 figures from the Consumer Sentinel Network Data Book 2017 (available at http://www.ftc.gov/policy/reports/policy/reports/commission-staff-reports/consumer-sentinel-network-da-ta-book-2017/main) (data produced to the National Consumer Law Center by the Federal Trade Commission on May 29, 2018 in response to a Freedom of Information Act request). The general regional garnishment rate is aggregated 2013 payroll data that includes primarily student and consumer debt from the ADP Research Institute, Garnishment: The Untold Story (2014), available at https://www.adp.com/tools-and-resources/adp-research-institute/insights/~/media/Rl/pdf/Garnishment-whitepaper.ashx. Image credits: West Virginia by Marvdrock, graduation hat by Rama, and dollar stacks by Farias from the Noun Project; Hospital made by Freepik from www.flaticon.com