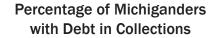
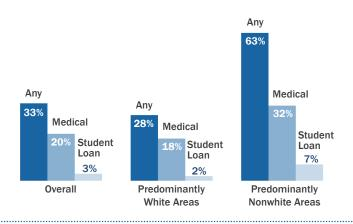


Michigan DEBT COLLECTION FACT SHEET







Median Amount of Debt in Collections in Michigan



Any Debt \$1,325



Student Leans & 64

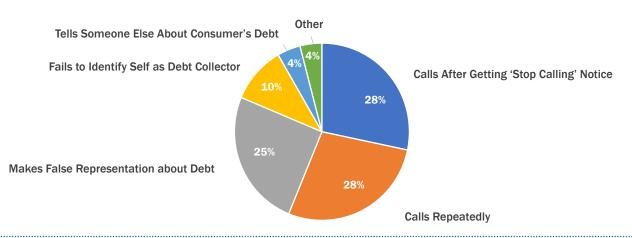
Medical Debt \$537

Student Loans \$6,642

Debt Collection Complaints by Michiganders

36,998

Debt Collection Law Violations Reported by Michiganders



Top Companies Reported by Michiganders as Compiled by the Federal Trade Commission

1. Diversified Consultants

2. Enhanced Recovery Company, LLC

3. Credit One Bank

1,169

1,080

989

General Garnishment Rate in Michigan

5.0%

Sources: Percentage with debt in collections and median amounts are 2016 figures from Caroline Ratcliffe et al., Debt in America: An Interactive Map, Urban Institute (May 16, 2018), available at http://apps.urban.org/features/debt-interactive-map/. Data about debt collection complaint totals, law violations breakdown, and companies reported are 2017 figures from the Consumer Sentinel Network Data Book 2017 (available at http://www.ftc.gov/policy/reports/policy-reports/commission-staff-reports/consumer-sentinel-network-data-book-2017/main) (data produced to the National Consumer Law Center by the Federal Trade Commission on May 29, 2018 in response to a Freedom of Information Act request). The general garnishment rate is aggregated 2016 payroll data that includes primarily student and consumer debt, data produced to the National Consumer Law Center by e-mail from the ADP Research Institute (November 28, 2018). Image credits: Michigan by Marvdrock, graduation hat by Rama, and dollar stacks by Farias from the Noun Project; Hospital made by Freepik from www.flaticon.com